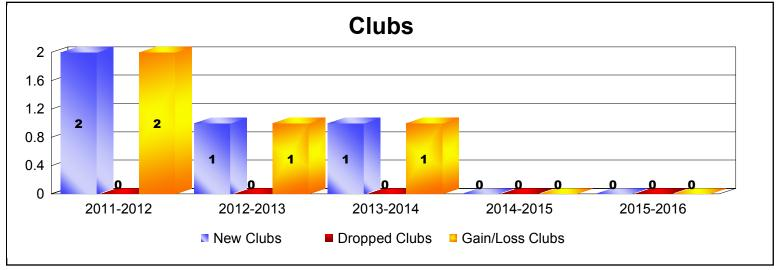
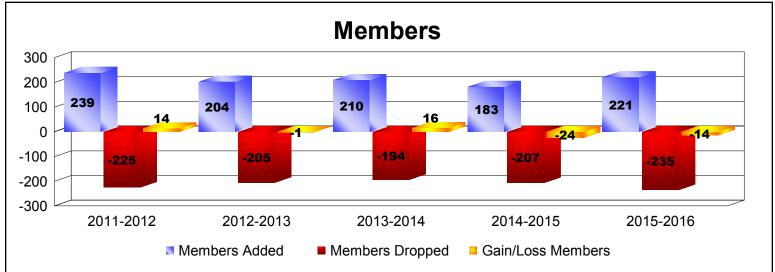
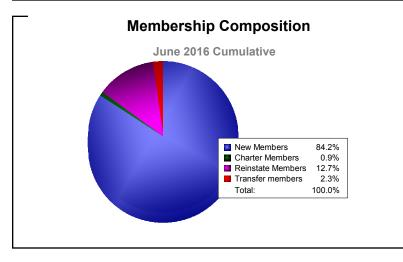
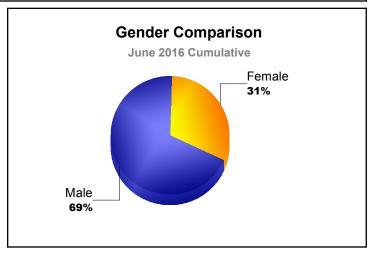
District 13 OH3 As of June 2016 Cumulative

Year	New Clubs	Dropped Clubs	Gain/ Loss Clubs	New Members	Charter Members	Reinstate Members	Transfer Members	Total Member Added	Total Members Dropped	Gain/ Loss Members
2011-2012	2	0	2	162	62	9	6	239	-225	14
2012-2013	1	0	1	150	37	10	7	204	-205	-1
2013-2014	1	0	1	175	25	3	7	210	-194	16
2014-2015	0	0	0	164	0	7	12	183	-207	-24
2015-2016	0	0	0	186	2	28	5	221	-235	-14
Average	1	0	1	167	25	11	7	211	-213	-2









MBR0065 Page 1 of 1 9/15/2016 10:45:28AM